Sanitation systems

Please call Goodyear Rubber Products to order any products shown in this catalog 1-727-822-4672 or 1-800-367-4673 toll free in the USA

Email inquiries to: Sales@GoodyearRubberProducts.com

SERIES 104

COST EFFECTIVE PREMIUM SANITATION HOSE

The industry's premium sanitation hose. Designed and compounded to provide maximum resistance to odor permeation. Helical wire construction provides flexibility and collapse resistance for applications requiring a tight bend radius. Best choice for connection between head and holding tank, and holding tank to pump out.

SIZE: 1", 1¹/₄", 1¹/₂", 1⁷/₈", 2", 2¹/₄"



ODOR PROTECTOR SANITATION

A newly formulated premium PVC resin specifically developed to prevent odor permeation commonly found in marine waste systems. This newly designed resin protects against odor permeation. Highly flexible and compatible with all sanitation systems. Suction and vacuum applications. Operating temperature: 5° to 158°F (-12° to 70°C) Max Working Pressure: 50psi with worm gear clamps.

SIZE: 1", 11/2"



SERIES 1040B

ODOR BLOCK SANITATION

The best rubber sanitation hose available to prevent odor permeation in marine waste systems. New copolymer tube designed to exceed industry requirements and be highly flexible and easy to connect. Suction (full vacuum) and discharge applications. Operating temperature: -40° to 200°F (-40° to 93°C) Max Working Pressure: 75psi with worm gear clamps 150 psi with industrial couplings & clamps or bands.

SIZE: 1", 11/2"



HOSE CUFFS (RIGHT HAND THREAD

FDA materials, deep thread design for "hold fast" installation. Cuff taper allows for easy attachments to all major valves.

SIZE: 11/2"



SERIES 140

CORRUGATED PVC SANITATION HOSE

Flexible PVC hose designed primarily as a discharge hose. Applications include: potable water fill, drain lines, holding tank pump-out and bilge discharge. FDA approved compound. NOT DESIGNED FOR BELOW WATERLINE APPLICATIONS.

SIZE: 5/8", 1", 11/2", 2"

SERIES 148

H. D. SMOOTH PVC **SANITATION HOSE**

for sanitation systems. Smooth interior and exterior provide excellent clamping surface. Helical rod design provides flexibility and collapse resistance. Produced with FDA approved materials.

SIZE: 5/8", 3/4", 1", 11/8", 11/4", 11/2", 2"





In USA: 449 Trollingwood Road Haw River, North Carolina 27258

OODYEAR | Call Toll Free: 1-866-711-4673

WebSales@GoodyearRubberProducts.com
Email: sales@novaflex.com Website: www.novaflex.com





MARINE HOSE APPLICATION CHARTS





When you design performance watercraft, nothing takes priority over safety. Novaflex offers the broadest ranges of high performance marine hose products to meet your requirements.

- Water systems hoses that meet all your needs for flexibility, ease of installation and worry-free clamping.
- Conduit and Ventilation Ducting that is both flame and ozone resistant
- Marine Water Exhaust and Intake Hoses that are easy to install and meet or exceed SAEJ2006 standards.
- Fuel Systems that meet all requirements of SAEJ1527 and ISO7840 as well as those of USCG ABYC and NMMA are IMCI certified.
- Silicone Rubber Exhaust Hoses and **Connectors** for superior vibration and

Water systems

Responsive to Customer's Needs

At Novaflex we are continuously expanding our line of key replacement and original equipment products to better meet your needs and reduce your dependence on multiple suppliers. Let Novaflex make your job easier; contact us to discuss your own individual requirements.

SERIES 141/142

CORRUGATED PVC BILGE HOSE (CLEAR w/GRAY ROD)

Flexible PVC hose produced with FDA approved compound and designed primarily as a discharge hose. Applications include: potable water fill, drain lines, livewell aerators and bilge discharge. Available with black rod (142). NOT DESIGNED FOR BELOW WATERLINE APPLICATIONS.

SIZE: 3/4", 1", 11/8", 11/4", 11/2", 3"

SERIES 162

CLEAR REINFORCED PVC HOSE (RED TRACER)

Heavy duty red and white reinforced clear PVC hose designed for various water applications such as drain lines and air conditioner circulation. Produced with FDA approved materials, this hose is non-toxic, tasteless, and odorless, which makes it an excellent choice for hot or cold potable water applications.

SIZE: 3/8", 1/2", 5/8", 3/4", 1", 11/8", 11/4", 11/2"

SERIES 120/121

BILGE PUMP HOSE

Designed for bilge discharge applications. The flexible corrugated polyethylene construction provides maximum flexibility and ease of installation with a molded cuff every twelve inches. Available in black (120) and white (121).

SIZE: 5/8", 3/4", 11/8", 11/4", 11/2"

SERIES 149

H. D. PVC **LIVEWELL HOSE**

Heavy duty PVC hose designed for bilge, livewell circulation, sink and baitwell drains. Smooth interior and exterior provide excellent clamping surface. Helical rod design provides excellent flexibility and collapse resistance

SIZE: 5/8", 3/4", 1", 11/8", 11/4", 11/2", 17/8", 2"

SERIES 164

WHITE REINFORCED **PVC HOSE** (BLUE TRACER)

Heavy duty blue and white reinforced PVC hose with opaque white liner. Designed for various water applications such as drain lines, wash down and air conditioner circulation. Produced with FDA approved materials this hose is non-toxic, tasteless, and odorless, which makes it an excellent choice for hot or cold potable water applications.

SIZE: 1/2", 5/8", 3/4"

SERIES 130/132/135

WATER / HEATER HOSE

General purpose water hose that can be used for ice box, sink and shower drain lines, air conditioning circulation, bilge and bait box applications. Available in 200psi version (132) black).

SERIES 150/150 HD

CLEAR PVC TUBING

Vinyl tubing produced with FDA approved material. Applications include sink drains, ice boxes and refrigerators. Available in heavy duty 3/16" version As a manufacturer, Novaflex continuously seeks ways to improve product quality and processes. Success is based on an ability to create value with innovative products and services that exceed expectations and requirements.





Call Toll Free: 1-866-711-4673 WebSales@GoodyearRubberProducts.com

MARINE HOSE APPLICATION CHARTS



Conduit/Ventilation SYSTEMS

SERIES 128

SPLIT CONDUIT HOSE

Flame Retardant
Cable/Wire Harness
Cover. Split for easy
access to route wires.
V2 Rated UL 94A
Available in black or white

SIZES: 1/4", 3/8", 1/2", 5/8", 3/4", 1", 1 1/4", 1 1/2", 2"

SERIES 186

OUTBOARD MOTOR BRACKET HOSE

Cable conduit designed to conceal hose or cable of outboard motor. Available in black or grey.

SIZES: 1 1/2", 2"



SERIES 400/402

VENTILATION DUCTING

Flame resistant PVC ducting designed for venting bilge gases. Ozone and sunlight resistant. Available in white (402).

SI7FS: 3" 4"

Exhaust systems

SERIES 200/260

SOFTWALL EXHAUST HOSE

Designed for a wide range of water transfer and discharge applications as well as the tough demands of wet exhaust. The softwall (non-wire) construction is designed for straight routings. An excellent choice for bilge, toilet, scupper and water discharge applications that are straight. Meets SAEJ2006 R1 for marine exhaust hose.

Available in heavy duty version (260).

SIZE: 3/4" to 18"

SERIES 250/210

HARDWALL EXHAUST HOSE

Designed for a wide range of demanding engine applications from water intake and engine coolant to marine wet exhaust. It's wire helix construction provides excellent flexibility and bend radius. Also an excellent choice for bilge discharge, toilet and holding tank connections, water discharge and scupper lines. Meets SAEJ2006 R2 for marine exhaust hose.

Available in heavy duty version (210).

SIZE: 1/2" to 8"

SERIES 252

CORRUGATED EXHAUST HOSE

Designed to meet the tough demands of wet exhaust.
The hose is constructed to resist panting, vibration and wall collapse.
Helical wire construction (hardwall) allows the hose to accept bending without collapsing. The minimum designed head a discrete fibe here is related by

Fuel systems

SERIES 315

OUTBOARD FUEL LINE

Very flexible fuel line designed only for outboard engine applications. Designed to handle alcohol blended fuels as well as oil and gasoline mixtures. Meets SAEJ1527 B2

SIZE: 3/8"

SERIES 373

CORRUGATED FUEL FILL HOSE

Designed to meet fuel hose specifications of SAE J1527 and ISO 7840. The helical wire construction provides flexibility and collapse resistance for applications requiring a tight bend radius. This hose meets all the requirements of the USCG, NMMA, ABYC and is certified by IMCI for use in the European community. This A-2 hose is designed for fill applications where the fuel is not normally continuously in the hose. The flame resistant cover is designed for enclosed engine compartment applications.

SIZE: 11/2", 17/8", 2", 3"

SERIES 360-00

FUEL FEED AND VENT HOSE (BARRIER)

Designed to meet fuel hose specifications of SAE J1527 and ISO 7840. The barrier construction

provides the lowest permeation rating available for any marine fuel hose. Formulated to handle gasoline, diesel and alcohol blended fuels. This hose meets all the requirements of the USCG, NMMA, ABYC and is certified by IMCI for use in the European community. The 360-00 series is an A-1 hose that can be used in a feed or vent application. The flame resistant cover is designed for enclosed engine compartment applications

SIZE: 1/4", 5/16", 3/8", 1/2", 5/8"

SERIES 375

SMOOTH FUEL FILL HOSE

Designed to meet fuel hose specifications of SAE J1527 and ISO 7840. The helical wire construction provides flexibility and collapse resistance for applications requiring a tight bend radius. This hose meets all the requirements of the USCG, NMMA, ABYC and is certified by IMCI for use in the European community. This A-2 hose is designed for fill applications where the fuel is not normally continuously in the hose. The flame resistant cover is designed for enclosed engine compartment applications.

SIZE: 1/2" to 8"

SERIES 360-03

FUEL FEED AND VENT HOSE (ALL RUBBER)

Designed to meet fuel hose specifications of SAE J1527 and ISO 7840. The all rubber construction offers greater flexibility and compression for ease of coupling installation. Formulated to handle gasoline, diesel and alcohol blended fuels. This hose meets all requirements of the USCG, NMMA,

Series 375-ULP

ULTRA-LOW PERMEATION FUEL FILL HOSE

Designed with all the flexibility of traditional rubber hose for complex shapes and easy installation. This hose features; ultra low fuel permeation and excellent permeation resistance and uses a wide range of rubber hose clamps and fittings.



Call Toll Free: 1-866-711-4673
WebSales@GoodyearRubberProducts.com

MARINE HOSE APPLICATION CHARTS



350°F Silicone systems

SERIES 202V

SOFTWALL EXHAUST HOSE

Extender 202V 350°F Silicon Wet Exhaust hose is a softwall flexible hose designed to provide maximum service life in pleasure and commercial marine exhaust applications. Hose exceeds SAE J2006.

Cover: Metallic Blue

Construction: 4 ply polyester to SAE J2006 standards Temperature range: -65° to $+350^{\circ}$ F (-54° to $+177^{\circ}$ C) Working Pressure: 25% of burst pressure Warranty: 10 years

SIZE: 1" to 18"

90° ELBOW

EXTENDER 350°F

Extender 350°F Silicon 90° elbow connector is a softwall flexible connector designed to provide maximum service life in pleasure and commercial marine applications where vibration and minor misalignment is an issue. Connector exceeds

Cover: Metallic Blue

Construction: 4ply polyester construction to SAE J2006 standards Temperature range: -65° to +350°F (-54° to +177°C) Warranty: 10 years

SIZE: 2" to 4 1/2"

SERIES 252V

350°F HARDWALL **EXHAUST HOSE**

Extender 350°F Silicon Wet Exhaust hose is a hardwall highly flexible hose designed to provide maximum service life in pleasure and commercial marine exhaust applications. Hose exceeds SAE J2006 Cover: Metallic Blue

Construction: 2 ply polyester to SAE J2006 standards Temperature range: -65° to +350°F (-54° to +177°C) Working Pressure: 25% of Burst Pressure Warranty: 10 years

SIZE: 3/4" to 10"

45° ELBOW CONNECTOR

EXTENDER 350°F

Extender 350°F Silicon 45° elbow connector is a softwall flexible connector designed to provide maximum service life in pleasure and commercial marine applications where vibration and minor misalignment is an issue. Connector exceeds

Cover: Metallic Blue

Construction: 4ply polyester construction to SAE J2006 standards Temperature range: -65° to $+350^{\circ}$ F (-54° to $+177^{\circ}$ C)

Warranty: 10 years

SIZE: 2" to 4 1/2"

HUMP HOSE SINGLE/DOUBLE ARCH

EXTENDER 350°F

Extender 350F Silicon Hump Hose single or double arch is a soft wall highly flexible connector designed to provide maximum service life in pleasure and commercial marine exhaust applications where vibration and minor misalignment is an issue.

HEATER HOSE SERIES 131V

EXTENDER 350°F

Extender 350°F Silicon Heater Hose 131V is a softwall flexible hose designed to provide maximum service life in pleasure and commercial marine applications for the transfer of water or antifreeze. Extender 350 meets or exceeds SAE 20 R3 Class 4.1.4.

500°F Silicone systems

Novaflex flexible, high-temperature resistant silicone rubber exhaust hoses and connectors meet SAE J2006, ABYC, NMMA, and provide superior vibration and noise abatement.

HUMP HOSE SINGLE/DOUBLE ARCH

EXTENDER 500°F

Extender 500°F Silicon Hump Hose single or double arch is a soft wall highly flexible connector designed to provide maximum service life in pleasure and commercial marine exhaust applications where vibration and minor misalignment is an issue. Hose exceeds SAE J2006

Cover: Orange

Construction: 2 ply Aramid to SAE J2006 standards Temperature range: -65° to +500°F (-54° to +260°C) Warranty: 10 years

SIZE: 2" to 12"

SERIES 202X

SOFTWALL EXHAUST HOSE

Extender 202X 500°F Silicon Wet Exhaust hose is a softwall flexible hose designed to provide maximum service life in pleasure and commercial marine exhaust applications. Hose exceeds SAE J2006.

Cover: Orange

Construction: 4 ply Aramid to SAE J2006 standards Temperature range: -65° to +500°F (-54° to +260°C)
Working Pressure: 25% of burst pressure Warranty: 10 years

SIZE: 1" to 18"

90° ELBOW CONNECTOR

EXTENDER 500°F

Extender 500°F Silicon 90° elbow connector is a softwall flexible connector designed to provide maximum service life in pleasure and commercial marine applications where vibration and minor misalianment is an issue. Connector exceeds SAE J2006.

Construction: 4 ply Aramid construction to SAE J2006 standards Temperature range: -65° to $+500^{\circ}$ F (-54° to $+260^{\circ}$ C) Warranty: 10 years

SIZE: 2" to 41/2"

SERIES 252X

500°F HARDWALL EXHAUST HOSE

Extender 500°F Silicon Wet Exhaust hose is a hardwall highly flexible hose designed to provide maximum service life in pleasure and commercial marine exhaust applications. Hose exceeds SAE J2006

45° ELBOW **EXTENDER 500°F**

CONNECTOR

Extender 500°F Silicon 45° elbow connector is a softwall flexible connector designed to provide maximum service life in pleasure and commercial marine applications where vibration and minor misalignment is an issue. Connector exceeds







Lawrence Marine, part of The NovaFlex Group is a North American hose manufacturer, that specializes in marine products. Our 50 plus years of marine experience provide the boat owner with simply the best products to meet the demanding requirements of the boating industry.

Lawrence Marine uses state of the art manufacturing processes to provide the boat owner with a choice of hoses to protect against the release of odors! Most hose will permeate over time! Choose the best hose for your needs based on your required level of odor protection, flexibility and cost.

Sanitation Hose

□ Good □ Better □ **Best**

New

Odor Block Odor Protector Heavy Duty PVC




Odor Block Sanitation Series 1040B

The best rubber sanitation hose available to prevent odor permeation in marine waste systems. New copolymer tube designed to exceed industry requirements and be highly flexible and easy to connect. Suction (full vacuum) and discharge applications.

Operating temperature: -40° to 200°F (-40° to 93°C)

Max Working Pressure: 75psi with worm gear clamps

150 psi with industrial couplings & clamps 150 psi with industrial couplings and bands





Part No.	ID	ММ	OD	ММ	Min. Bend Radius	Burst psi 70°F (21.1°C)
104CU-01000-OB-600F	1"	25.4	1.47"	37.34	3"	600
104CU-01500-OB-600F	1.5"	38.1	2.08"	52.84	4"	600

Odor Protector Sanitation Series 144

A newly formulated premium PVC resin specifically developed to prevent odor permeation commonly found in marine waste systems. This newly designed resin protects against odor permeation. Highly flexible and compatible with all sanitation systems. Suction and vacuum applications.

Operating temperature: 5° to 158°F (-12° to

Max Working Pressure: 50psi with worm gear

clamps





Part No	ID	ММ	OD	ММ	Min. Bend Radius	Max. WP 70°F (21.1°C)
144WL-00750-00-1200	.75″	19.05	.95″	24.13	2"	50 psi
144WL-01000-00-1200	1"	25.4	1.24"	31.5	2"	50 psi
144WL-01500-00-1200	1.5"	38.1	1.80"	45.72	3.5"	38 psi

HD Smooth PVC Sanitation Series 148

A proven hose made from approved resins. This hose has been used for years and is an excellent sanitation hose. Heavy duty thick PVC construction, suction and vacuum applications.

Operating temperature: 0° to 120°F (-12° to 70°C)

Max Working Pressure: 50psi with worm gear clamps





Part No.	ID	ММ	OD	ММ	Min. Bend Radius	Max WP 70°F (21.1°C)
148WL-00750-00-1200	.75″	19.05	.95"	24.13	2"	50 psi
148WL-01000-00-1200	1"	25.4	1.24"	31.5	2"	50 psi
148WL-01125-00-1200	1.125"	28.58	1.38"	35.05	2.3"	40 psi
148WL-01250-00-1200	1.25"	31.75	1.51"	38.35	2.5"	40 psi
148WL-01500-00-1200	1.5"	38.1	1.80"	45.72	3.5"	38 psi



Lawrence Marine • Novaflex Hose Inc Tel:336-578-2161 Fax:336-578-5554 Toll Free: 800-334-4270

ww.novaflex.com • email: sales@novaflex.com





Lawrence Marine

The boat owner's answer to:

- ▶ Longer service life (10 year warranty)
- ▶ Highest temperature resistance 350°F & 500°F
- ▶ Superior flexibility for ease of installation
- Maximum vibration absorption
- ▶ Maximum noise abatement
- ▶ Step up & down sizes
- Meets or exceeds SAE 2006, ABYC,NMMA and ISO (draft)

And, the best looking hose on the market!

Extender
Silicon Rubber
Marine
Products

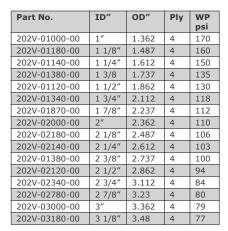




Exhaust hardwall softwall • Hump Hose single hump double hu



Series 202X 500° Softwall **Exhaust Hose (aramid fabric)**



Part No.	ID" ww	OD"	Ply	WP psi
202V-03180-00	3 1/8"	3.48	4	77
202V-03140-00	3 1/4"	3.16	4	74
202V-03120-00	3 1/2"	3.862	4	66
202Z-04000-00	4"	4.362	4	58
202V-04120-00	4 1/2"	4.862	4	56
202V-05000-00	5 "	5.362	4	52
202V-05120-00	5 1/2"	5.862	4	50
202V-06000-00	6 "	6.362	6	80
202V-06580-00	6 5/8"	6.99	6	75
202V-07000-00	7″	7.5	6	70
202V-08000-00	8"	8.5	6	60
202V-10000-00	10"	10.5	6	55
202V-12000-00	12"	12.5	6	50
202V-14000-00	14"	14.5	6	40
202V-16000-00	16"	16.6	6	30
202V-18000-00	18"	18.5	6	25

Extender 500 202X (500°F) change V in part no. to X-all other data the same



Extender 350 Silicon Wet Exhaust hose is a softwall flexible hose designed to provide maximum service life in pleasure and commercial marine exhaust applications. Hose exceeds SAE J2006.

Cover: Metallic Blue

Construction: 4 ply polyester to SAE J2006 standards Temperature range: -65° to +350°F (-54° to +177°C)

Working Pressure: 25% of burst pressure

Warranty: 10 years

Series 252V 350°F Hardwall **Exhaust Hose (aramid fabric)**



Series 252X 500° Hardwall **Exhaust Hose (aramid fabric)**



Part No.	ID"	OD"	Ply	WP psi
252V-00340-00	3/4"	1.04	2	90
252V-00780-00	7/8"	1.16	2	88
252V-01000-00	1"	1.29	2	85
252V-01180-00	1 1/8"	1.41	2	80
252V-01140-00	1 1/4"	1.54	2	76
252V-01380-00	1 3/8"	1.66	2	68
252V-0120-00	1 1/2"	1.79	2	66
252V-01340-00	1 3/4"	2.04	2	60
252V-01780-00	1 7/8"	2.16	2	57
252V-02000-00	2"	2.29	2	56
252V-02180-00	2 1/8"	2.41	2	52
252V-02140-00	2 1/4"	2.54	2	51
252V-02120-00	2 1/2"	2.79	2	43
252V-02340-00	2 3/4"	3.04	2	42
252V-02780-00	2 7/8"	3.16	2	40
252V-03000-00	3"	3.29	2	39

Part No.	ID"	OD"	Ply	WP psi
252V-03180-00	3 1/8"	3.29	2	38
252V-03120-00	3 1/2"	3.79	2	33
252V-03340-00	3 3/4"	4.04	2	30
252V-04000-00	4"	4.362	4	58
252V-04120-00	4 1/2"	4.862	4	56
252V-05000-00	5 "	5.362	4	52
252V-5120-00	5 1/2"	5.862	4	50
252V-06000-00	6 "	6.362	4	46
252V-06580-00	6 5/8"	6.987	4	41
252V-07000-00	7″	7.362	4	35
252V-08000-00	8"	8.362	4	30
252V-10000-00	10"	10.362	4	24
252V-12000-00	12"	12.362	4	20
252V-14000-00	14"	14.362	4	16
252V-16000-00	16"	16.362	4	13
252V-18000-00	18"	18.362	4	10

Extender 500 252X (500°F) change V in part no. to X-all other data the same Minimum bend radius is 4 times the ID in inches

Extender 350 Silicon Wet Exhaust hose is a hardwall highly flexible hose designed to provide maximum service life in pleasure and commercial marine exhaust applications. Hose exceeds SAE J2006

Cover: Metallic Blue

Construction: 2 Ply polyester to SAE J2006 standards Temperature range: -65° to +350°F (-54° to +177°C)

Working Pressure: 25% of Burst Pressure

Warranty: 10 years



mp • Elbows 90° 45° • Specials reducers heater hose

Extender 500 Hump Hose Single Arch (aramid fabric)



Extender 350 Hump Hose Single Arch



	Hose ID		Cuff OD	Cuff OD		
Part No	Inches	MM	Inches	MM	Ply	OAL"
202V1H-02000-00	2"	50.8	3.37	60.28	4	6
202V1H-02120-00	2 1/2"	57.25	2.82	71.53	4	6
202V1H-03000-00	3″	76.2	3.37	85.65	4	6
202V1H-03120-00	3 1/2"	88.9	3.82	96.93	4	6
202V1H-04000-00	4"	101.6	4.37	111.03	4	6
202V1H-05000-00	5″	127	5.37	135.45	4	6
202V1H-06000-00	6"	152.4	6.37	161.75	4	8
202V1H-08000-00	8"	203.2	8.37	212.6	6	8
202V1H-10000-00	10"	254	10.37	260.45	6	12

Extender 500 202X1H (500°F) change V in part # to X—all other data the same

Extender 350 Silicon Hump hose single arch is a softwall flexible connector designed to provide maximum service life in pleasure and commercial marine applications where vibration and minor misalignment is an issue.

Connector exceeds SAE J2006.

Cover: Metallic Blue

Construction: 4 Ply polyester to SAE J2006 Standards Temperature range: -65° to $+350^{\circ}$ F (-54° to $+177^{\circ}$ C)

Warranty: 10 years



	Hose ID		Cuff OD		
Part No.	ID"	MM	OD"	MM	OAL"
202V2H-06000-00	6"	152.4	6.37	161.75	14
202V2H-08000-00	8"	203.2	8.37	212.6	14
202V2H-10000-00	10'	254	10.37	263.45	14
202V2H-12000-00	12"	304.8	12.37	314.2	14
202V2H-14000-00	14"	355.6	12.37	365	14
202V2H-16000-00	16"	406.4	16.37	415.8	14
202V2H-18000-00	18"	457.2	18.37	457.2	18

Extender 500 202X2H (500°F) change V in part no. to X—all other data the same

Extender 350 Silicon Hump Hose double arch is a softwall flexible connector designed to provide maximum service life in pleasure and commercial marine applications where vibration and minor misalignment is an issue. Connector exceeds SAE J2006. Cover: Metallic Blue

Construction: 4 Ply polyester construction to SAE J2006 standards

Temperature range: -65° to +350°F (-54° to +177°C)

Warranty: 10 years

Extend	er 350	0
Heater	Hose	131V



Part No.	Inches	ММ	Inches	ММ	WP psi
131V-00140-00	1/4"	6.35	.46"	11.68	105
131V-00380-00	3/8"	9.53	.64"	16.13	105
131V-00120-00	1/2"	12.7	.76″	19.3	112
131V-00580-00	5/8"	15.88	.93″	23.5	75
131V-00340-00	3/4"	19.05	1.07"	27.18	68
131V-01000-00	1"	25.4	1.38"	35.01	50

Actual burst pressure is minimum 4 times working pressure

Extender 350 Silicon Heater Hose 131V is a softwall flexible connector designed to provide maximum service life in pleasure and commercial marine applications for the transfer of water or antifreeze. Extender 350 meets or exceeds SAE 20 R3 Class 4.1.4.

Cover: Royal Blue

Construction: Polyester reinforcement

Temperature range: -65° to +350°F (-54° to +177°C)

Warranty: 10 years



GOODYEAR | Call Toll Free: 1-866-711-4673



Extender 500 90° **Elbow Connector** (aramid fabric)

Extender 350 90° **Elbow Connector**



Part No.	ID"	OD"	Leg Length	Radius	Wall
202V90-02000-00	2"	2.38"	6"	4"	.18"
202V90-02500-00	2.5"	3.38"	6"	4"	.18"
202V90-03000-00	3"	3.38	6′	4'	.18"
202V90-03500-00	3.5"	3.88"	6"	4"	.18"
202V90-04000-00	4"	4.38"	6"	4"	.18"
202V90-04500-00	4.5"	4.88"	6"	4"	.18"
202V90-06000-00	6"	6.38"	6"	4"	.18"

Extender 500 202X90 (500°F) change V in part no. to X—all other data is the same


Extender 350 Silicon 90° elbow connector is a softwall flexible connector designed to provide maximum service life in pleasure and commercial marine applications where vibration and minor misalignment is an issue. Connector exceeds SAE J2006.

Cover: Metallic Blue

Construction: 4ply polyester construction to SAE J2006 standards

Temperature range: -65° to +350°F (-54° to +177°C)

Warranty: 10 years



Part No.	ID/MM	OD/MM	Leg Length	Radius	Wall
202V45-02000-00	2"/50.80	2.38"/60.20	6"	4"	.18"
202V45-03000-00	2.5"/63.50	76"/72.90	6"	4"	.18"
202V45-04000-00	3"/76.20	3.36"/85.60	6"	4"	.18"
202V45-04000-00	4"/101.60	4.38"/111.00	6"	4"	.18"
202V45-06000-00	6"/152.40	6.38"/161.85	6"	4"	.18"

Extender 500 202X45 (500°F) change V in part no. to X—all

Extender 350 Silicon 45° connector is a softwall flexible connector designed to provide maximum service life in pleasure and commercial marine applications where vibration and minor misalignment is an issue. Connector exceeds SAE J2006.

Cover: Metallic Blue

Construction: 4ply polyester construction to SAE J2006 standards

Temperature range: -65° to +350°F (-54° to +177°C)

Warranty: 10 years

Lawrence Marine part of "The NovaFlex Group" has been building marine hoses for more than 50 years. We now use this manufacturing expertise to provide silicon products designed to meet the most rigorous requirements found in the Marine Industry. North American made insures a consistency of product not found in imports. Extender silicon provides long lasting, high quality products, made from ozone, heat and chemical resistant materials for added safety and economical performance!

Lawrence Marine Extender silicone products are for use as described. Products with textile reinforce can be used in wet exhaust systems and used on engine coolant systems. It is incumbent on the user or installer to insure the product is used in applications that do not exceed the rated working pressure or temperature of the product.

- 1. When installing the Extender Silicon unit in wet exhaust systems, place the unit downstream from the water injection point so that the maximum continuous temperature at its location does not exceed the rating of the Expender unit.
- 2. Install the unit over rigid piping with enough over lap to use 2 marine grade stainless steel worm gear clamps (minimum 1/2" wide) for safety. 5/8" & 3/4" clamps are recommended.
- 3. Inspect hose products every 6 months for serviceability (see Lawrence Marine Care, Use and Maintenance Booklet (Form# 2003-2). In case of an engine backfire, inspect the entire exhaust system for damage, leaks or separated connections.

LIMITED WARRANTY

WARRANTY - LAWRENCE MARINE warrants its marine products to be free from defects in material and workmanship under conditions of normal use and service when installed and used in its proper non-commercial marine application in accordance with all applicable federal, state and local laws. This warranty shall be for the term of up to ten years from date of purchase according to our literature, on the date of purchase. This warranty does not apply to products which have been damaged for any reason after leaving the control of LAWRENCE MARINE; including but not limited to damage caused by abuse, misuse, negligence, accident, modification, installation, alteration, repair, or excessive temperature or pressure. During the warranty period, if a product is found to be defective in material or workmanship, it will be replaced or repaired without charge if returned, with prior approval, in accordance with LAWRENCE MARINE'S return good policy. Damage to the product incurred during packing or return shipping of the product is not covered under this warranty. Proof of purchase must accompany the return. The forgoing obligations state LAWRENCE MARINE'S return good policy. Damages to the product incurred during packing or return shipping of the product is not covered under this warranty. Proof of purchase must accompany the return. The forgoing obligations state LAWRENCE MARINE'S return good policy. Damages exclusive liability and the buyers exclusive remedy for any claim or damages in connection with the sale or furnishing of products or parts, their design, installation or operation. LAWRENCE MENT WILL BE LIABLE FOR ANY DIRECT, INDIRECT, SPECIAL, INCIDENTAL OR CONSEQUENTIAL DAMAGES FOR BREACH OF ANY WARRANTIES, EXPRESS OR IMPLIED IN FACT OR BY LAW WHATSOEVER, AND ITS LIABILITY UNDER NO CIRCUMSTANCES WILL EXCEED THE PURCHASE PRICE FOR THE PRODUCT. LIABILITY OF LAWRENCE MARINE UNDER ANY WARRANTY WHICH MAY BE IMPLIED BY LAW, WILLUDING WARRANTES OR MERCHANTABILITY AND FITNESS FOR A PARTICULAR PURPOSE, IS LIMITED SOLELY TO THE PERIOD OF TIME SET FORTH IN THIS WARRANTY. This warranty is designed as a LIMITED WARRANTY under the provisions of applicable federal law. Some states do not allow limitations on how long an implied warranty lasts or do not allow exclusion or limitation of incidental or consequential damages. So the above limitations and exclusions may not apply to you. This warranty gives you specific legal rights, and you may also have other rights which vary from state to state.



Lawrence Marine • Novaflex Hose Inc Tel:336-578-2161 Fax: 336-578-5554 Toll Free: 800-334-4270

















Lawrence Marine, part of The NovaFlex Group has used it's 50 years of experience in the Marine Industry to develop a superior line of molded EPDM parts. Made in North America means high quality, consistency of product and maximum service life.

Product design capabilities in conjunction with in-plant manufacturing provides short delivery times. Let Lawrence Marine become your single source supplier of quality marine hump hose, 45° & 90° angled connectors and step or jump size connectors.

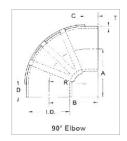
Molded Rubber Marine **Exhaust Parts**





90° Elbow Connector





Part No.	I.D."	Α	В	С	D	R	T
LM90L20	2	3.5	3.5	1.5	1.5	2	0.25
LM90L25	2.5	4	4	1.5	1.5	2.5	0.25
LM90L30	3	4.75	4.75	1	1	4.5	0.25
LM90L35	3.5	5.5	5.5	1.5	1.5	4	0.25
LM90L40R30	4 x 3	4.5	3.5	3.62	1.5	1.5	0.25
LM90L40R35	4 x 3.5	4.5	3.62	1.5	1.5	3	0.25
LM90L40	4	5.75	5.75	1.25	1.25	4.5	0.25
LM90L45	4.5	5.5	5.5	2	2	3.5	0.25
LM90L50	5	6.12	6.12	1.75	1.75	4.74	0.25
LM90L50R40	5 x 4	5.75	6	1.75	1.75	3.75	0.25
LM90L60R50	6 x 5	7	6	1.75	1.75	4.25	0.25
LM90L60	6	6.75	6.75	1.75	1.75	5	0.25
LM90L80	8	8.5	8.5	2	2	6.5	0.37
LM90L100	10	10	8.5	2	2	6.5	0.37

45° Elbow Connector





I.D."	Α	В	С	D	R	Т
2	3.5	3.5	1.5	1.5	2	0.25
2.5	4	4	1.5	1.5	2.5	0.25
3	4.75	4.75	1	1	4.5	0.25
3.5	5.5	5.5	1.5	1.5	4	0.25
4 x 3	4.5	3.5	3.62	1.5	1.5	0.25
4 x 3.5	4.5	3.62	1.5	1.5	3	0.25
4	5.75	5.75	1.25	1.25	4.5	0.25
4.5	5.5	5.5	2	2	3.5	0.25
5	6.12	6.12	1.75	1.75	4.74	0.25
5 x 4	5.75	6	1.75	1.75	3.75	0.25
6 x 5	7	6	1.75	1.75	4.25	0.25
6	6.75	6.75	1.75	1.75	5	0.25
8	8.5	8.5	2	2	6.5	0.37
10	10	8.5	2	2	6.5	0.37
	2 2.5 3 3.5 4 x 3 4 x 3.5 4 4.5 5 5 x 4 6 x 5 6 8	2 3.5 2.5 4 3 4.75 3.5 5.5 4 x 3 4.5 4 x 3.5 4.5 4 5.75 4.5 5.5 5 6.12 5 x 4 5.75 6 x 5 7 6 6.75 8 8.5	2 3.5 3.5 2.5 4 4 3 4.75 4.75 3.5 5.5 5.5 4 x 3 4.5 3.62 4 5.75 5.75 4.5 5.5 5.5 5 6.12 6.12 5 x 4 5.75 6 6 x 5 7 6 6 x 5 7 6 6 6.75 6.75 8 8.5 8.5	2 3.5 3.5 1.5 2.5 4 4 1.5 3 4.75 4.75 1 3.5 5.5 5.5 1.5 4 x 3 4.5 3.5 3.62 4 x 3.5 4.5 3.62 1.5 4 5.75 5.75 1.25 4.5 5.5 5.5 2 5 6.12 6.12 1.75 5 x 4 5.75 6 1.75 6 x 5 7 6 1.75 6 6.75 6.75 1.75 8 8.5 8.5 2	2 3.5 3.5 1.5 1.5 2.5 4 4 1.5 1.5 3 4.75 4.75 1 1 3.5 5.5 5.5 1.5 1.5 4 x 3 4.5 3.5 3.62 1.5 4 x 3.5 4.5 3.62 1.5 1.5 4.5 5.75 5.75 1.25 1.25 4.5 5.5 5.5 2 2 5 6.12 6.12 1.75 1.75 5 x 4 5.75 6 1.75 1.75 6 x 5 7 6 1.75 1.75 6 6.75 6.75 1.75 1.75 8 8.5 8.5 2 2	2 3.5 3.5 1.5 1.5 2 2.5 4 4 1.5 1.5 2.5 3 4.75 4.75 1 1 4.5 3.5 5.5 5.5 1.5 1.5 4 4 x 3 4.5 3.5 3.62 1.5 1.5 4 4 x 3.5 4.5 3.62 1.5 1.5 3 4.5 5.75 5.75 1.25 1.25 4.5 4.5 5.5 5.5 2 3.5 5 6.12 6.12 1.75 1.75 4.74 5 x 4 5.75 6 1.75 1.75 3.75 6 x 5 7 6 1.75 1.75 4.25 6 6.75 6.75 1.75 1.75 5 8 8.5 8.5 2 2 6.5

Hump Hose





Part No	I.D." A & B	С	D	E	F	G	Т
LM20H20	2	3.5	1.75	1.1	1.1	3.65	0.2
LM25H25	2.5	3.5	1.75	1.1	1.1	3.65	0.2
LM30H30	3	3.5	2.63	1.02	1.02	4.5	0.25
LM35H35	3.5	5.25	3	2.25	2.25	5	0.25
LM35H30	3.5 x 3	5	2.31	2.31	3	5	0.25
LM40H30	4 x 3	5.25	2	2	3	5.25	0.25
LM40H40	4	5.25	2.63	2	2	5.25	0.25
LM45H45	4.5	6	3	2.25	2.25	6	0.25
LM50H50	5	6	3	2.25	2.25	6.10	0.25
LM50H40	5 x 4	6	3	2.12	1.81	6.25	0.25
LM60H50	6 x 5	6	3	3.13	1.88	7.5	0.25
LM60H60	6	6	3	2.25	2.25	7.38	0.25
LM80H80	8	5	2.5	1.35	1.35	10	0.31
LM80H60	8 x 6	6	1.75	1.95	3	9.5	0.25
LM100H100	10	6	3	2	2	11.5	0.25

Sleeves (Step Down) & Reducers Connectors





Part No I.D." Α Е B & C LM25RS20 2.5 x 2 2.92 2.5 0.21 LMS30 3.5 3.07 0.25 n/a 3 x 2 LMRS30R20 3.42 3.5 0.21 LMS40 4 4.5 n/a 0.25 LMS50 5.5 3.5 0.25 n/a



Lawrence Marine • *Novaflex Hose Inc Tel:336-578-2161 Fax:336-578-5554 Tell From 200, 334, 4370*

Toll Free: 800-334-4270

www.novaflex.com • email: sales@novaflex.com



Call Toll Free: 1-866-711-4673
WebSales@GoodyearRubberProducts.com

Novaflex Marine

Novaflex 200XP



Rust and Crush Resistant Exhaust Hose

An exhaust hose for the 21st century. Meets the performance standards for SAEJ2006 and due to its unique design provides added service life.

- No metal parts to rust, provides longer life in salt & fresh water environments
- Holds it's shape special kink resistant design - not subject to damage like metal wire hose
- Highly flexible ease of routing
- Easy to install uses all standard rubber hose clamps
- Superior resistance to heat aging 250°F

Part No	ID"	OD"	Weight/ft lbs	Max Lengths
200XP-00750-00	.75	1.24	0.30	100 ft
200XP-01000-00	1.00	1.49	0.40	100 ft
200XP-01250-00	1.25	1.8	0.50	100 ft
200XP-01500-00	1.50	2.02	0.60	100 ft
200XP-02000-00	2.00	2.56	0.80	100 ft
200XP-02500-00	2.50	3.06	1.00	100 ft
200XP-03000-00	3.00	3.57	1.20	100 ft
200XP-03500-00	3.50	4.07	1.50	100 ft
200XP-04000-00	4.00	4.57	1.65	100 ft

Whitby, ON Indianapolis, IN Haw River, NC

Tel 905.666.4970 Tel 317.334.1444 Tel 336.578.2161 Fax 905.666-9388
Fax 317.334.1535 800.526.6286
Fax 336-578.5554 800.334.4276








Novaflex Marine

Novaflex 375XP





Rust and Crush Resistant Fuel Fill Hose

An fuel fill hose for the 21st century.

Meets the performance standards for
SAEJ1527 and provides added service life
due to its unique design.

- No metal parts to rust, provides longer life in salt & fresh water environments
- Holds its shape special kink resistant design - not subject to damage like metal wire hose
- Highly flexible ease of routing
- Easy to install uses all standard rubber hose clamps
- Superior resistance to heat aging
- Resistant to oxygenated & sour fuels

Part No	ID"	OD"	Weight/ft lbs	Max Lengths
375XP-00750-00	0.75	1.15	0.30	100 ft
375XP-01000-00	1.00	1.40	0.60	100 ft
375XP-01500-00	1.50	1.90	0.60	100 ft
375XP-02000-00	2.00	2.40	0.80	100 ft

Whitby, ON Indianapolis, IN Haw River, NC

Tel 905.666.4970 Tel 317.334.1444 Tel 336.578.2161 Fax 905.666-9388
Fax 317.334.1535 800.526.628
Fax 336-578.5554 800.334.427











Rust and Crush Resistant Fuel Fill Hose

An fuel fill hose for the 21st century. Meets the performance standards for SAEJ1527 and provides added service life due to its unique design.

- No metal parts to rust, provides longer life in salt & fresh water environments
- Holds its shape special kink resistant design - not subject to damage like metal wire hose
- Highly flexible ease of routing
- Easy to install uses all standard rubber hose clamps
- Superior resistance to heat aging
- Resistant to oxygenated & sour fuels





Silicon Rubber & EPDM Molded or reinforced connectors

Novaflex Marine Extender silicone and EPDM rubber products are for use as described. Products with textile reinforcement can be used in wet exhaust systems and used on engine coolant systems. It is incumbent on the user or installer to insure the product is used in applications that do not exceed the rated working pressure or temperature of the product.

- 1. When installing the Extender Silicon or EPDM units in wet exhaust systems, place the unit downstream from the water injection point so that the maximum continuous temperature at its location does not exceed the rating of the Expender unit.
- 2. Install the unit over rigid piping with enough over lap to use 2 marine grade stainless steel worm gear clamps (minimum 1/2" wide). For additional safety 5/8" & 3/4" clamps are recommended.
- 3. Inspect all rubber & plastic products every 6 months for serviceability. In case of an engine backfire, inspect the entire exhaust system for damage, leaks or separated connections. All inspection information in this booklet can be applied to connectors.

Molded parts have no reinforcement. It is important to strap and support all parts to prevent movement and possible disconnection due to vibration. In addition it is important to insure that the weight of hoses and other equipment attached to connectors do not place forces on the connectors that will promote disconnection at the attachment point.

LIMITED WARRANTY

NOVAFLEX MARINE warrants its marine products to be free from defects in material and workmanship under conditions of normal use and service when installed and used in its proper non-commercial marine application in accordance with all applicable federal, state and local laws. This warranty shall be for the term of up to ten years from date of purchase according to our literature, on the date of purchase. This warranty does not apply to products which have been damaged for any reason after leaving the control of NOVAFLEX MARINE, including but not limited to damage caused by abuse, misuse, negligence, accident, modification, installation, alteration, repair, or excessive temperature, ozone or pressure. During the warranty period, if a product is found to be defective in material or workmanship, it will be replaced or repaired without charge if returned, with prior approval, in accordance with NOVAFLEX MARINE'S return good policy. Damage to the product incurred during packing or return shipping of the product is not covered under this warranty. Proof of purchase must accompany the return. The forgoing obligations state NOVAFLEX MARINE'S entire and exclusive liability and the buyers exclusive remedy for any claim or damages in connection with the sale or furnishing of products or parts, their design, installation or operation. NOVAFLEX MARINE IN NO EVENT WILL BE LIABLE FOR ANY DIRECT, INDIRECT, SPECIAL, INCIDENTAL OR CONSEQUENTIAL DAMAGES FOR BREACH OF ANY WARRANTIES, EXPRESS OR IMPLIED IN FACT OR BY LAW WHATSOEVER, AND ITS LIABILITY UNDER NO CIRCUMSTANCES WILL EXCEED THE PURCHASE PRICE FOR THE PRODUCT. LIABILITY OF NOVAFLEX MARINE UNDER ANY WARRANTY WHICH MAY BE IMPLIED BY LAW, INCLUDING WARRANTIES OR MERCHANTABILITY AND FITNESS FOR A PARTICULAR PURPOSE, IS LIMITED SOLELY TO THE PERIOD OF TIME SET FORTH IN THIS WARRANTY. This warranty is designed as a LIMITED WARRANTY under the provisions of applicable federal law. Some states do not allow limitations on how long an implied warranty lasts or do not allow exclusion or limitation of incidental or consequential damages. So the above limitations and exclusions may not apply to you. This warranty gives you specific legal rights, and you may also have other rights which vary from state to state.



449 Trollingwood Road, Haw River NC 27216-1838 tel: (800)334-4270 fax: (336)578-5554 Email: sales@novaflex.com www.novaflex.com

Marine Hose

Proper hose use care and maintenance

Duty to Warn Form # 2003-2

Effective: Oct. 2003 rev 10.05





Table of Contents

Introduction	Page No.
STAMPED	4
Operator Requirements for a Safe Hose Assembly	5
General Instructions for Novaflex Marine Hose & Coupling Inspection	7
General Instructions for Hose Hydrostatic Testing and Inspection	8
General Instructions for Proper Hose Storage	9
Do's and Don'ts of Hose Care and Use	10
Correct Assembly Installation	12
. General instructions for Hose Clamps	13
Examples of common damage to hose, reasons to replace	14
Flex-Connectors	15

Novaflex Marine, part of "The Novaflex Group" has implemented a quality policy to supply to our customers the correct hose or hose assembly for the application.

Consistent with this policy *The Novaflex Group* has prepared this Technical Booklet to assist our customers and users of Novaflex Marine hose assemblies with information directed toward maximum safe hose assembly life and user safety. This booklet also addresses *Novaflex's* "Duty to Warn" responsibility regarding misuse of these products.

The information contained in this booklet is intended to be a guide. It is the responsibility of the user to apply this information in the appropriate manner to insure safe operating procedures.



Crushed vent ducting, will impede proper & safe venting of fumes. Replace damaged duct.

Clamps installed with screw tightening heads in line.

It is recommended to off set as seen below.





Hard Wall hose kinked flat. Hose needs to be replaced.



Hose with cover cracks due to age or the effects of ozone. Hose covers over time harden and should be replaced if this condition is found (note, if boat has an ozone generator on board, this could accelerate this condition).

Cracks






Hose with cover charred area from high heat or extreme aging due to heat or ozone.

Examples of common damage that signal rubber & plastics should be replaced

The below examples are the most common visual signs that a hose is demonstrating danger signals. Examples of hose damage are not limited to what is shown, there may be other situations that can result in severely shorting hose life. When inspecting hose, tubing, ducting or other rubber or plastic product always error on the side of safety! "When in doubt, remove from service".





Introduction

General Instructions for Hose Use, Care and Maintenance

This technical booklet is intended solely for the use of Novaflex Marine's customers as a guide for the use, care and maintenance of Novaflex Marine hose.

Novaflex Marine customers have requested information pertaining to the use, care and maintenance of marine assemblies. As a result The Novaflex Group has developed this technical booklet to improve users understanding of marine hose. This information is available to all users of Novaflex Marine products.

Hoses are designed to convey products and to operate in a dynamic work environment. This operation can present a serious safety hazard if safe operating procedures are not followed! "All hose will fail in time!" This Novaflex booklet is designed to supplement safe operating procedures, not replace them. All hose and couplings are designed for specific uses and it is critical for the user to understand how and what is important for the safe and correct use of a hose assembly. It is always necessary to know the data presented in this booklet concerning the intended service and application of any particular hose **before** you use or request a hose.

Every hose user should have in place a safety procedure to implement in the event of a hose failure.

Should you have any questions on any topic covered in this booklet, contact **Novaflex Marine at: (800)334-4270 or (336)578-2161.**





STAMPED

S' Size The hose inside diameter (I.D.) and length required to meet the

applications requirements (i.e. 3" x10 ft)

'T' Temperature Maximum & minimum temperature of the product conveyed

through the hose assembly. (i.e. 200° F)

'A' Application Describe the actual use of the hose (i.e. Ship to Shore unloading,

LPG transfer, in plant chemical use, etc.)

'M' Material Air, water, the specific chemical, product or material conveyed

Conveyed (i.e. compressed air).

P' Pressure The pressure or vacuum at which the material is being conveyed

through the hose assembly. (i.e. 100 psi).

'E' Ends Type of end connections required to attach the NovaFlex hose

to the mating connection (i.e. NPT male, Cam & Groove, Acme

swivel etc).

'D' Delivery Date the product is required (i.e. June 6, 2003).

Once the information in the acronym "STAMPED" referenced above is obtained, it is essential that a hose and coupling combination meet all of the "STAMPED" requirements as recommended by Novaflex Marine.

"Always use the printed information from Novaflex Marine to insure accuracy of any recommendation." Do not exceed the printed, recommended service criteria.

It is the ultimate objective to obtain maximum safe service life for a product; to accomplish this **Novaflex Marine** recommends the user maintain specific care during the use of the hose assembly **to insure continued safe operations.**

Elements of a Hose

Tube Its purpose is to handle the liquid, solid or gaseous material the

hose is transferring. The tube is the innermost element of the hose

and is intended to be resistant to the product conveyed.

Reinforcement Its purpose is to withstand the working forces necessary to transfer the product conveved by the hose tube in the application. Typically

the product conveyed by the hose tube in the application. Typically this is rated in a maximum rated working pressure (WP) in pounds

per square inch (psi).

Cover Its primary purpose is to protect the tube and reinforcement from

external factors such as, abrasion, weather, ozone and external

abuse.



Reinforcement

Provides strength to resist pressure and vacuum. Combinations of textile and wire are used.


Tube

Designed to resist the product to be conveyed through the hose. Can be made from rubber,

General instructions for Hose Clamps and Marine Hose

There are numerous manufactures of hose clamps, Novaflex Marine does not recommend any particular brand. There are common practices for the use of clamps and preferred clamp styles. Improperly attached clamps can cause damage to hose, hose ejection from the fixture or leaky connections resulting in spills. A superior type of hose attachment method is a permanently attached crimped or swaged coupling system. Due to the vastly different hose attachment applications common in boat building, worm drive bands have become the convenient method of choice.

- Each manufacture of hose clamps rates their clamps differently. Novaflex Marine recommends that a worm gear type hose clamp not be used on any hose with working pressures over 75 psig with out the manufactures approval. This max working pressure will change by hose ID.
- 2. Novaflex Marine recommends clamps that are made with an inner liner to prevent rubber extrusion through the screw slots.



- All hose is subject to cold flow. This is the loss of compression over time due to stress placed on rubber or plastic over time.
 Clamps should be retightened periodically, inspect for leaks and tighten to stop a leak. Replace if leak persist.
- 4. Do not over tighten clamps, this could cause the clamps to cut into the rubber or plastic resulting in shortened service life. Never exceed the torque rating recommended by the manufacture of the clamp!
- 5. In many applications it is prudent to use 2 clamps per connection end to obtain a safe seal or meet industry requirements (USCG, SAE, NMMA or ABYC). It is incumbent on the installer to know the requirements and use correct procedures. If 2 clamps are used, offset the screw tightening head approximately 180° to get the best seal.
- 6. Use only marine grade stainless steel clams to resist the effects of corrosion.

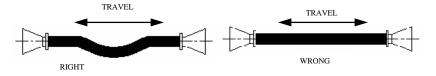


Call Toll Free: 1-866-711-4673
WebSales@GoodyearRubberProducts.com

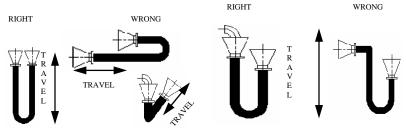
Correct Assembly Installation

Satisfactory performance and appearance depends upon proper hose installation. Excessive length destroys the trim appearance and adds unnecessary stress to the hose if it causes the hose to exceed minimum bend radius. Hose assemblies of insufficient length may cause coupling pull out or over stress the hose causing short service life.

The diagrams below offer suggestions (for other configurations contact **Novaflex Marine** for proper hose installation).

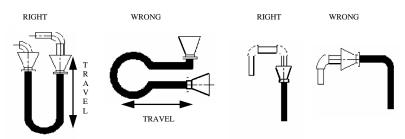


Under pressure hose may change in length. Always provide some slack for the hose to move -4 to +5%



Prevent twisting, torque or distortion, hose should be bent in same plane as motion.

Never place sharp hose bends near coupling. Hose should be installed so that flexing takes place in one plane only & direction of motion must be perpendicular.



When the hose minimum bend radius is exceeded, use angled adaptors to meet radius requirements

Avoid hanging hose from horizontal fixtures.

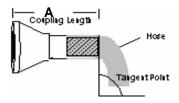
Operator requirements for a safe hose assembly

- Working Pressure (WP) should never be exceeded. Never leave liquids or gasses trapped in a hose with each end sealed or valves closed. Thermal expansion of some products may cause pressures to exceed working pressure.
- 2. Always rate the Working Pressure of the coupled hose assembly by the lowest rated element (hose WP or coupling WP which ever is lowest).
- 3. Only use the hose assembly for the service marked on the hose or for the service recommended in the printed literature.
- Have a HOSE INSPECTION & TEST PLAN to insure unsafe hoses and / or worn or damaged couplings or clamps are removed from service.
- 5. Test all hose assemblies as required every six (6) months (or sooner) to insure the assembly is safe for continued use. (Use RMA, USCG, OSHA, NFPA, LPGA, SAE or other regulatory agency recommendation for pressure testing along with these guidelines.) If pressure testing is not possible, the hose should be inspected every 6 months for signs of ageing or damage.
- 6. Educate your self as to the conditions associated with unsafe hose; develop an inspection program that causes your hose to be inspected on a regular basis. Hose users remember "When in doubt, remove the hose from service!" Maintain a HOSE Inspection & Test Plan that requires a visual inspection at least every 6 months.
- 7. Always use a coupling made from material suitable for the application and product conveyed. (Refer to alloy Charts).
- 8. Check the hose attachment for slippage. Look for misalignment, exposed cover from under the clamp. If there are questions contact Novaflex Marine.
- In many cases hose may be installed through bulk heads or walls, because of vibration on a vessel, the hose cover could be worn excessively over time. If there is this possibility hoses should be protected from this potential damage with a protective cover.





10. When measuring a hose for specific installation, it is important to remember that the tangent point for hose bending is at the end of the hose nipple portion inside the hose. It is recommended to add a minimum of 6" to dimension A shown below:



Always keep the bend radius of the hose within the recommended dimensions published for the specific hose. (see catalog)

- 11. It is common in some applications to attach hose by sliding the hose over a pipe or other fixed connections and clamping the hose to this attachment fixture. The use of worm gear type hose clamps is recommended for low pressure applications (generally less than 75 psi WP). When hose clamps are employed the installer must follow the recommended installation procedures for correct hose retention. It is best practice to pressure test new applications to verify the attachment method is functional.
- 12. Use of Worm Gear Clamps— see page 13.

- **Do** Inspect and or test hoses every six (6) months or sooner to 1.5 times the working pressure or to industry recommended pressures based on RMA, USCG, OSHA, DOT, API, NPGA or others.
- **Do Be e**ducated on how to inspect a hose before each use to insure it is safe to use along with correct hose use and care. Error on the side of safety! "When in doubt, remove the hose from service!"
- **Do** Store hose in a flat coil. Be sure no kinks are left in the coil. Lay it on the floor, a shelf or table. Long lengths are best stored on hose reels.
- **Do** Protect hose from the effects of ozone (O3), the active form of oxygen which is more prevalent than most people think. Store away from electrical or ozone producing equipment. Paper, wood and rags are good O3 absorbers.
- **Don't** Crush or kink hose. Avoid repeated bending which may eventually break the reinforcement of the hose leading to a rupture.
- **Don't** Substitute hose types. All hoses are not equal. Consult your hose supplier for the correct recommendations.
- **Don't** Use a hose if any of the reinforcement is exposed through the cover due to cuts, gouges, cracks or just prolonged use.
- **Don't** Exceed the working pressure of the hose for any reason (including pressure spikes).
- **Don't** Use damaged or worn fittings. Check to see if the coupling is loose or has moved, has worn threads, worn gasket or is corroded. Successful hydro testing will help verify the integrity of the coupled assembly.
- **Don't** Store hose after use, without rinsing & draining if it carried substances that ultimately deteriorate the hose tube.
- **Don't** Use a hose outside its recommended temperature limits.
- **Don't** Take short cuts, use the correct hose and attachments methods as required by USCG, NMMA, SAE & ABYC.
- **Don't** Use hose in an area that has higher levels of ozone. Ozone will cause rubber and plastics to deteriorate. Ozone is produced by electric motors and other electrical equipment. In areas of above normal ozone, rubber & plastic product life will be shortened and will void *Novaflex Marine warranties*.

Don't— Store hose below –20°F. Boat storage in the winter can subject plastics and rubber products to temperatures below their lowest rating.



Do's and Don'ts of Hose Care and Use

Hose is a very vulnerable link in most process and transfer applications. *All hose will fail in time!* It handles valuable and potentially dangerous materials, and hose failures can be expensive in terms of lost product, ruined equipment, spill clean up, and – most important personal injuries.

For this reason, hose is carefully designed and built to do a specific job safely and economically. Yet, unfortunately, the years of research and development invested in hose construction can be canceled by improper storage, misuse, and other abuse by the hose user, warehousemen, and other work personnel.

Novaflex Marine & The Novaflex Group recommends careful observation of the following points to improve service, safety and economy for the hose you use.

Do – Use hose designed and recommended for the service intended. Contact Novaflex Marine and our staff will assist you in the selection of the best hose product for your requirements.

Do – Make sure hose is easily identifiable as to the type and use. Where dangerous misuse can occur, use different fittings or end connections.

Do – Make sure your Novaflex Marine Hose is the correct length for the job intended. Remember to engineer for a possible -4% contraction to +5% elongation at max working pressure on the hose assembly.

Do – Set up regular hose inspections before each use so that damaged or worn hose assemblies can be replaced.

Do – Attach hose using proper elbows and nipples, so that its operation (including its own weight and heavy end connections) will not cause it to bend sharply at the coupling. Support hose ends with heavy couplings attached.

Do – Avoid placing hose in applications in which vibration, rubbing or damage from other external materials may occur. It is easy to install protective covers on hose.

Do – Check manufacturer's chemical resistant charts to insure the hose will transfer the products *before* it is put in the hose.

Do – Store hose in a cool, dry, dark and clean place.

Do – Only use hose that is rated for below the water line applications, by the manufacture .

Do - Wear safety clothing gloves, boots, hard hat and eye protection

General instructions for Novaflex Marine hose and hose connection inspection

(Information obtained from RMA Hose Handbook IP-2 [1987]& National Propane Gas Association Flyer# 114-91 & # 134-81)

All hose should be externally inspected prior to each use and thoroughly inspected every six (6) months or sooner. All hose should be hydrostatically tested to 1.5 times working pressure (or to appropriate industry standards) every six (6) months to verify the hose assembly's integrity. When hose hydrostatic testing is not an option to verify hose integrity, it becomes incumbent on the hose user to be more diligent in their visual inspection to identify damaged or aged hose for replacement . "All hose will fail in time!"

INSPECT FOR:

Look for cuts, gouges, cracks, or worn spots, cracks in the hose cover that expose textile or wire reinforcement.

Inspect for soft spots, bulges in cover, sections of mashed flat hose or kinked areas.

Carefully examine a length of the hose (18" in length adjacent to where the hose is attached) for any damage such as kinks, soft spots, cover cracks, or permanent deformation of the hose from its original form.

- Check hose attachment for any slippage which is evidenced by misalignment of the coupling or scored/exposed areas on the hose cover next to the coupling which indicates movement of the hose.
- Check attachments for worn threads, loose clamps or bands, worn gaskets, worn or broken handles & clamps.
- Inspect for hose cover blisters or loose outer cover. This may indicate conveyed product is passing through the carcass of the

CORRECTIVE ACTION

Remove hose from service. Contact Novaflex Marine for instructions

Remove hose from service. Contact Novaflex Marine for instructions.

Remove hose from service. Contact Novaflex Marine for instructions.

Remove hose from service. Contact Novaflex Marine for instructions.

Remove hose from service. Remove suspect couplings or clamps from the hose and replace. If hose is damaged or suspect replace.

Remove hose from service. Contact Novaflex Marine for instructions.





INSPECT FOR:

- 7. Inspect couplings & clamps for any Remove hose from service. If worn parts that may prevent normal function, damage to any safety device that prevents them from working, worn threads, excessive corrosion or rust, or cracks in any part of the coupling or clamp.
- CORRECTIVE ACTION

possible remove suspect couplings from the hose, replace with new coupling.

Inspect for hardness of the hose cover. Hoses older that 5 years may start to develop cover hardness and crack over time permitting moisture in to the reinforcement.

Replace with new hose.

General Instructions for Hose Hydrostatic Testing and Inspection

(Information obtained from RMA Hose handbook IP-2 [1987])

Hydrostatic testing is the recommended practice to verify hose serviceability. The hose user must determine when testing is not practicable and implement the best alternative, a visual inspection. A visual inspection of hose as described previously should be made for loose cover, kinks, bulges, soft spots, cover hardness and/or cracks which indicate conditions that require hose to be replaced. In addition the attachment method (clamps or couplings) should be closely examined for damage or movement.

When periodic inspection includes a hydrostatic test, pressure the hose assembly for one minute at 150% of the recommended working pressure of the hose. During the hydrostatic test, the hose should be straight, not coiled or in a kinked position. Water is the usual test medium. Never exceed working pressure (25% of the rated burst pressure).

Safety Warning:

Before conducting any pressure tests on hose, provisions must be taken to ensure the safety of personnel performing the test and to prevent any possible damage to property. Only trained personnel using proper tools and procedures should conduct any pressure test.

- Air or other compressed gases should not be used for pressure testing.
- All air should be removed from the hose prior to testing by bleeding it through an outlet valve attached to one end of the hose.
- Hose to be pressure tested should be restrained by placing steel rods or strap close to each end and at approximate 10 foot intervals along its length to keep the hose from "whipping" if failure occurs. The steel rods or straps are to be firmly anchored to the test structure in such a manner that they do not restrict the movement of the hose under pressure.
- The outlet ends of the hose should be placed so that an ejected fitting will be restrained by a wall, sand bags, etc.
- Provision must be made to protect personnel from the forces of the pressure media if a failure occurs. Personnel must never stand in front or in back of hose ends during test.

General instructions for proper hose storage

(Information obtained from RMA Hose Handbook IP-2[1987])

Hose products in storage can be affected adversely by temperatures. humidity, ozone, sunlight, oils, solvents, corrosive liquids and fumes, insects, rodents and radioactive materials.

The appropriate method for storing hose depends to a great extent on its size (diameter and length), the quantity to be stored and the way in which it is packaged. Hose should not be piled or stacked to such an extent that the weight of the stack creates distortions on the hose lengths stored at the bottom(plastic hoses are very susceptible to this on hot days).

Since hose products vary considerably in size, weight and length, it is not practical to establish definite recommendations on this point. Hose having a very light wall will not support as much load as a hose having a heavier wall or hose having a wire reinforcement. Hose shipped in coils or bales should be stored so that the coils are in a horizontal plane.

Whenever feasible, hose products should be stored in their original shipping containers, especially when such containers are wooden crates or cardboard cartons which provide some protection against the deteriorating effects of oil, solvents and corrosive liquids; shipping containers also afford some protection against sunlight and ozone.

Certain rodents and insects will damage hose, protection from these elements should be provided.

The ideal temperature for storage of hose products ranges from 50° - 75°F(10°-24°C) with a maximum of 100°F (38°C). If stored below 32°F (0°C) some products will become stiff and will require warming before bending or being put in service. Hose product should not be stored near sources of heat, such as radiators, heaters etc. Nor should they be stored under conditions of high or low humidity.

To avoid the effect of ozone, hose should not be stored near electrical equipment that may generate ozone. Direct or reflected sunlight even through windows should be avoided. Florescent or mercury lamps may create light waves harmful to hose. Protection from such lighting should be provided.

Items should always be stored on a first in first out basis, even under the best of conditions, unusually long shelf life can deteriorate plastic or rubber hose.



